ORIGINAL ARTICLE



Prevalence of Smoking in the Outskirts of Mashhad, Iran

MAJID KHADEM-REZAIYAN¹, MALIHEH DADGARMOGHADDAM^{2,*}

¹ Resident of community medicine, Department of community medicine and public health, Mashhad University of Medical Sciences, Mashhad, Iran ² Assistant Professor of community medicine, Department of community medicine and public health, Faculty of Medicine, Mashhad University of Medical Sciences, Mashhad, Iran

<u>Abstract</u>

Background: Globally, smoking is one of the main causes of morbidity and mortality. It is also an important social determinant of health and the largest contributor to health inequalities. While several prevalence studies are conducted on special groups such as physicians, less such studies have been focused on deprived areas (areas with lacking adequate food, shelter, education, etc). The aim of this study is to evaluate the prevalence of smoking in the outskirts of Mashhad, Iran.

Methods: This analytical cross-sectional study was performed on 500 residents of sub-urban areas of Mashhad, Iran. Subjects were included and were interviewed using a multi-stage random sampling method.

Results: Composition of subjects, 40% (200) were male. Mean age was 35 ± 11 years. Twenty-four percent (117) of subjects were smokers (18% women and 33% of men). Hookah was used twice as much as cigarettes (18% vs. 9%, respectively). Smoking was most prevalent between 25 and 34 years old for both genders. More than 75% of smokers had low grade education.

Conclusion: Smoking is of high prevalence in suburban areas of Mashhad. Target oriented interventions are needed to effectively lower this major health risk factor.

Keywords: Smoking; Hooka; Outskirts of Mashhad; Iran

How to cite this article: Khadem-Rezaiyan M, Dadgarmoghadam M. Prevalence of Smoking in the Outskirts of Mashhad, Iran. Asia Pac J Med Toxicol 2016;2:42-5.

INTRODUCTION

Smoking is an important public health problem and one of the main causes of morbidity and mortality because of its association with a number of life-threatening illnesses (1). If the current trend is allowed to continue, it is estimated that by 2020, around 10 million deaths will occur each year (2) and consumption of tobacco products will lead to at least 450 million deaths worldwide within the next 50 years (3).

Documented reports have shown that smoking is strongly correlated with poverty and is more prevalent in deprived societies. In 2008, the rate of smoking was 27% among adults living in households in England headed by a smoker with manual occupation. The rate was significantly lower (16%) in households of non-manual occupation (4,5). It is declared that smoking is an important social determinant of health and is the largest contributor to health inequalities between the high and low income countries (6). Whilst the prevalence of smoking may have declined over the recent decades, this drop is not very significant in the under-privileged groups (4,5).

While many studies have been conducted on the prevalence of smoking in sub-groups of populations (7), few highlighted the disparity in terms of their residential background. Considering the excess mortality and morbidity in urban areas relating to smoking compared to non-urban areas in many countries (8,9), it is necessary to investigate

the prevalence of smoking in the outskirts of large cities, typically home to the general underprivileged communities. Several studies have investigated this aspect and their results have shown that the area of dwelling influenced smoking and other health-related behaviors (10-12).

Our study provides an overview of smoking in the outskirts of Mashhad (the capital of Razavi Khorasan in the North-East of Iran, the second metropolitan city in Iran) in 2014. According to the Deputy of Health, it is estimated that 1.2 million people live in the outskirts of Mashhad, one of the disadvantaged regions with poor health conditions. Therefore, evaluation on the prevalence of smoking in this specific region is important since smoking is a major risk factor for morbidity and mortality and also an important determinant for health.

METHODS

This cross-sectional study was carried out in 2014 in the outskirts of Mashhad, North-East of Iran. A sample size of at least 500 people (p=0.5, α =0.05 and β =0.2 considering attrition bias) was assessed through a cross-sectional study in December 2014 in Mashhad, Iran. Sampling was performed using a multi-stage random method with special attention to the population proportion (based on the most recent census of suburban residents) in each region of Mashhad. The first step defined a proportional sample size for each of the five regions.

Received 18 October 2015; Accepted 29 January 2016

^{*}Correspondence to: Maliheh Dadgarmoghaddam; MD. Assistant Professor of community medicine, Department of community medicine and public health, Faculty of Medicine, Mashhad University of Medical Sciences, Mashhad, Iran. Tel: +98 9155084676, Email: dadgarmm@mums.ac.ir

The second step was a random selection of five districts in each region. The third step was random selection of a valley subcategory and filling a checklist using a face-to-face interview. Interviewers comprised of two healthcare volunteers in each region familiar with the neighborhood. We held a meeting to reduce inter-observer biases. Sampling process continued until the size of a cluster was fulfilled. There were two inclusion criteria: willingness to participate in the study and age factor (18-65 years old).

The checklist was designed to gather demographic information together with smoking habits.

Data were statistically analyzed using Student T, Mann-Whitney and Chi-squared tests to examine differences and associations between responses. A level of p<0.05 was considered to be statistically significant.

RESULTS

There were 502 participants in this study, of which 40% (200) were male. The mean age was 35 ± 11 years. Thirty percent were either illiterate or had only elementary education. Only 13% had higher than diploma degree. There was a gender difference in education; women were dominant in two ends of education continuum: 70% (18) of the illiterates and 60% (23) with bachelors were females (p=0.02).

Twelve percent (22) of the male participants were jobless. Although 49% (93) were employed, 27% (52) had a temporary job. Eighty percent (234) of females were housewives and only 8% (24) were employed (p<0.001).

Twenty-four percent (117) of subjects were smokers (18% of women and 33% of men); 9% smoked cigarettes while `18% smoked hookah. Smoking was most prevalent for those in the age group of 25 to 34 years in both genders. Cigarette smokers were mostly men (21% vs 1.7%) (p<0.001), but there was no significant gender difference for hookah (20% vs 17%) (Figure 1). Whereas male subjects smoked daily, the women were recreational smokers, i.e. 2-3 times per month (p=0.012). There was no gender difference for hookah users (Figure 2).

Cigarette smoking was most prevalent among individuals with higher level education (half of all smokers) (p=0.008).

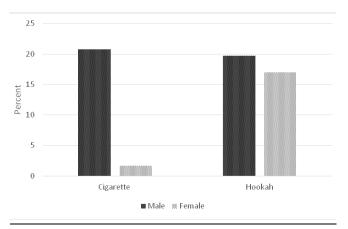


Figure 1. Percentage of cigarette and hookah smokers based on the gender

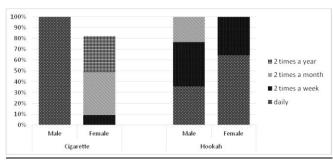


Figure 2. Percentage of occasional cigarette and hookah smoking based on gender

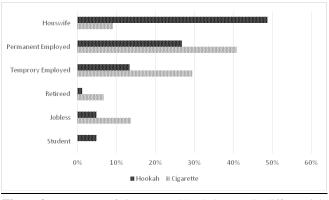


Figure 3. Percentage of cigarette and hookah usage in different job titles

Seven percent (3) of cigarette smokers were illiterate or subjects with higher than diploma degree. Hookah usage was most prevalent among individuals with elementary or high school degree. However, this difference had a borderline statistical significance (p=0.07). Twelve percent (11) of hookah smokers were illiterate or had higher than diploma degree.

Permanent job was a pre-disposing factor for cigarette smoking, as working subjects consisted the majority of smokers (p<0.001). Although nearly half of all hookah smokers were housewives, this was not statistically significant (p=0.9) (Figure 3).

DISCUSSION

This study was performed in the sub-urban regions of Mashhad to evaluate smoking prevalence. Data indicate that 24% of the study subjects smoked cigarette or hookah. Smoking ratio in both men and women was higher - especially among women - than previously reported in other studies in Iran (Shiraz: 26% in men and 3.6% in women; Isfahan: 18.7% in men and 1.3% in women; Mashhad: 17% in men and 2.5% in women, Tehran: 17.5% in men and 9.6% in women, Yazd: 31% in men, Kerman: 33.5% in men and 2.9% in women) (13- 19). This could be due to the target population as this study focused on sub-urban population while other research were conducted in urban regions.

In the suburban regions, hookah is not considered as an unhealthy habit and probably remains as a part of lifestyle. However, the large discrepancy in women's smoking rate between urban and suburban regions may also be explained by the conservative Iranian society: smoking is considered an unfavorable practice among females in urban regions unlike other parts of the world (20). Furthermore, these data are based on self-reported smoking, which may lead to some under-reporting in the prevalence of smoking.

Evidence has shown that nearly 11% and 15%, boys and girls respectively, who claimed they were non-smokers but were found to be smokers from plasma cotinine test (14). National surveys have reported the prevalence of smoking to be 35% for men and 7% for women in one study, and 26.6% for men and 4.2% for women in a separate one (21,22). Over all, male smokers out-numbering women has prevailed in China (23), Korea (24), Europa (25) and United States of America (26).

This study supports the previously reported data that the rate of smoking was higher among poorly educated population (16,27).

It also indicates that smoking habits begin earlier in the sub-urban regions. A national study performed in 2005, reported that most smokers were in the 35-44 age group (22). A more recent study has found similar results. (28). However, this study revealed that the age group of 25 - 34 constitutes the highest rate.

Similar to this study, the majority of smokers are shown to be cigarette smokers and only a small percentage smoked hookah (14,28). The pattern of smoking was similar to a recent national study (28).

A comprehensive study has estimated that nearly 11,000 deaths were attributed to smoking in 2005. In a regional analysis, in which Iran is considered as four regions (Southeast, North-Northeast, West, Central), an annual 2,100 deaths reportedly happened in the North-Northeast which included Khorasan Razavi province. Smoking has been associated with several adverse effects: a well-known risk factor for non-communicable diseases in adults (29,30), and growth retardation along with other symptoms in children (31,32).

As previously stated, self-reporting of smoking could have caused an under-estimation. We also did not evaluate teenage smoking, which is also of great importances. While most other studies focused merely on cigarette smoking, our study included the use of hookah as well, hence adding strength to the study.

Many studies have stated that knowledge of health particularly in sub-urban areas such as in this region is vital (33), hence, the health authorities must attempt to provide health education to create greater health awareness and reduce the risk factors involved.

CONCLUSION

Cigarette smoking was different according to gender, age group and educational level. Smoking is of high prevalence in suburban areas of Mashhad especially in men. Target oriented interventions are needed to effectively lower this major health risk factor.

ACKNOWLEDGEMENT

This project was under the supervision of the Vice-Chancellor for research at the Mashhad University of Medical Sciences. Special thanks to Dr. Ali Sabbagh Gol for his assistance in data collection.

Conflict of Interest: None to be declared

Funding and Support: A research grant from the Mashhad University of Medical Science.

REFERENCES

- 1. Shankara A, Yuan JM, Koh WP, Lee HP, Yu MC. Morbidity and mortality in relation to smoking among women and men of Chinese ethnicity: The Singapore Chinese Health Study. Eur J Cancer. 2008 Jan;44(1):100–9.
- Public Health Association of South Africa (PHASA) [Internet]. Why is tobacco a public health priority? South Africa: PHASA; 2013 March 8. Available from: https://www.phasa.org.za/why-tobacco-is-a-public-healthpriority/2013
- Corrêa PC, Barreto SM, Passons VM. Smoking-attributable mortality and years of potential life lost in 16 Brazilian capitals, 2003: a prevalence- based study. BMC Public Health. BMC Public Health. 2009 Jun 26; 9:206.
- Robinson S, Bugler C. General Lifestyle Survey 2008. Smoking and drinking among adults, 2008. Newport: Office for National Statistics; 2010. 76p.
- Cavelaars AE, Kunst AE, Geurts JJ, Crialesi R, Grötvedt L, Helmert U, et al. Educational differences in smoking: international comparison. BMJ. 2000 Apr 22;320(7242):1102-7.
- 6. Wanless D. Securing good health for the whole population: Final report. London: HM Treasury; 2004.
- 7. Meysamie A, Ghaletaki R, Zhand N, Abbasi M. Cigarette Smoking in Iran. Iranian J Publ Health. 2012;41(2):1-14.
- Khajedaluee M, Dadgar Moghadam M.Methods and patterns of drug abuse among young addict women. J Research Health 2013;3(4):527-535
- O'Reilly G, O'Reilly D, Rosato M ,Connolly S .Urban and rural variations in morbidity and mortality in Northern Ireland. BMC Public Health. 2007 Jun 26;7:123.
- Pampel FC, Krueger PM, Denney JT. Socioeconomic Disparities in Health Behaviors. Annu Rev Sociol. 2010 Aug;36:349–370.
- 11. Ross CE. Walking, exercising, and smoking: does neighborhood matter? Soc Sci Med. 2000 Jul;51(2):265-74.
- Ahmadi J, Khalili H, Jooybar R, Namazi N, Mohammadagaei P. Prevalence of cigarette smoking in Iran. Psychol Rep. 2001 Oct;89(2):339-41.
- Sarraf-Zadegan N, Boshtam M, Shahrokhi S, Naderi GA, Asgary S, Shahparian M, Tafazoli F. Tobacco use among Iranian men, women and adolescents. Eur J Public Health. 2004 Mar;14(1):76-8.
- Boshtam M, Rafiei M, SarrafZadegan N, Asgary S, Khalili A.. Smoking prevalence and its combination with some cardiovascular risk factors. Acta Medica Iranica. 2000;38(2):115-20.
- 15. Boskabady MH, Mahmoudinia M, Eslamizade MJ, Boskabady M, Shakeri MT, Heydari GR. The prevalence of smoking among the population in the city of Mashhad (north east of Iran) and pulmonary function tests among smokers. Pneumonol Alergol Pol. 2011;79(1):21-5.
- Eftekhar Ardebili M, Nassr M, Rassulian M, Ghalebandi MF, Daneshamuz B, Salehi M. Prevalence of Cigarette Smoking in

Tehran: A household study. IJPBS. 2007;1 (2):33-37

- 17. Razavi SM, Ashrafi Z, Hosseini S. The first time, place, role model and the most important stimulant to cigarette smoking in Yazd. Shahid Sadoughi Uni Med J. 2000;8(1): 12-17. (In Persian).
- ZiaAldini SH, ZiaAldini MR. The prevalence of tobacco use and dependency and its relation to some demographic factors in people aged 12 and over in rural sample. Fundamentals of Mental Health J. 2006;29-30(8): 17-22. (In Persian).
- Samet JM, Yoon SY, WHO Tabacco Free Initiative. Women and the tobacco epidemic: challenges for the 21st century. Geneva: World Health Organization; 2001.
- Farzadfar F, Danaei G, Namdaritabar H, Rajaratnam JK, Marcus JR, Khosravi A, et al. National and subnational mortality effects of metabolic risk factors and smoking in Iran: a comparative risk assessment. Popul Health Metr. 2011 Oct;9(1):55.
- Mehrabi S, Delavari A, Moradi GH, Esmailnasab N, Pooladi A, Alikhani S, et al. Cigarette smoking among Iranian population between 15-64 years 2005. Iran j epid. 2006;3(1, 2):1-9. (In Persian)
- 22. Anderson Johnson C, Palmer PH, Chou CP, Pang Z, Zhou D, Dong L, et al. Tobacco use among youth and adults in Mainland China: The China Seven Cities Study. Public Health. 2006 Dec;120(12):1156-69.
- 23. Cho H.J, Song YM, Smith GD, Ebrahim S.Trends in socioeconomic differentials in cigarette smoking ehaviour between 1990 and 1998: a large prospective study in Korean men. Public Health. 2004 Dec;118(8):553–8.
- 24. Nobile CG, Trani F, Di Sandro SM, Angelillo IF. Cigarette smoking and alcohol behaviour among adolescents in Italy. Public Health. 2006 Oct;120(10):942–5.

- Centers for Disease Control and Prevention (CDC). Cigarette smoking among adults- United States, 2004. MMWR Morb Mortal Wkly Rep. 2005 Nov 11;54(44):1121-4.
- 26. Khajedaluee M, Dadgarmoghaddam M, Erfanian M, Alipourtabrizi A, Khadem-Rezaiyan M. Women, Drug Dependency and Consequences: A Study from a Developing Country. J Addict. 2015;2015:831954.
- 27. Meysamie A, Ghaletaki R, Haghazali M, Asgari F, Rashidi A, Khalilzadeh O, et al. Pattern of tobacco use among the Iranian adult population: results of the national Survey of Risk Factors of Non-Communicable Diseases (SuRFNCD-2007). Tob Control. 2010 Apr;19(2):125-8.
- Dadgarmoghaddam M, Khajedaluee M, Khadem-Rezaiyan M, Niroumand S, Abrishami M, Joya M, et al. Risk Factors for Non-Communicable Disease: A Population Based Study in Mashhad (Iran). Br J Med Med Res. 2015;7(6): 503-511.
- Boskabady MH, Rezaiyan MK, Navabi I, Shafiei S, Arab SS. Work-related respiratory symptoms and pulmonary function tests in northeast iranian (the city of Mashhad) carpenters. Clinics (Sao Paulo). 2010;65(10):1003-7.
- Gallo PR, Amigo H, Claudio L. Risk factors for growth retardation in children of low economic and social level in São Paulo, Brazil. Arch Latinoam Nutr. 2000 Jun;50(2):121-5. [In Portuguese]
- 31. Sharma SK, Banga A. Prevalence and risk factors for wheezing in children from rural areas of north India. Allergy Asthma Proc. 2007 Nov-Dec;28(6):647-53.
- 32. Khadem-Rezaiyan M, Dadgarmoghaddam M, Gol AS. Promoting Health Literacy Is A Necessary Action on the Outskirts Based on the Real Condition There. Electronic Physician. 2016 Jan;8(1): 1817-23.